TOTAL CHAOS FABRICATION

INSTALLATION INSTRUCTIONS

05+ TACOMA PRERUNNER/4WD LONG TRAVEL 03+ 4RUNNER/07+ FJ CRUISER LONG TRAVEL

TC-86000

DATE: 12/13/2011 REV.: 02 PAGE: 1 OF 7 DRAWN: SW

www.chaosfab.com | **03+** 4

IN PART OR AS A WHOLE WITHOUT THE WRITTEN PERMISSION OF

TOTAL CHAOS FABRICATION IS PROHIBITED.

WARNING: 4WD EQUIPPED TC86004 - 2003-2009 4RUNNER & FJC **VEHICLES MUST HAVE EXTENDED** TC86004-10FJ - 2010+ 4RUNNER & FJC **AXLE SHAFTS INSTALLED** BEFORE THE VEHICLE IS DRIVEN. **DRIVING WITHOUT AXLES WILL CAUSE CATASTROPHIC FAILURE!** TOTALIA ENTANDO PARESTRADO PROPRIETARY AND CONFIDENTIAL THE INFORMATION CONTAINED IN THIS DRAWING IS THE SOLE PROPERTY OF TOTAL CHAOS FABRICATION. ANY REPRODUCTION

TOTAL CHAOS FABRICATION www.chaosfab.com

TOTAL CHAOS FABRICATION IS PROHIBITED.

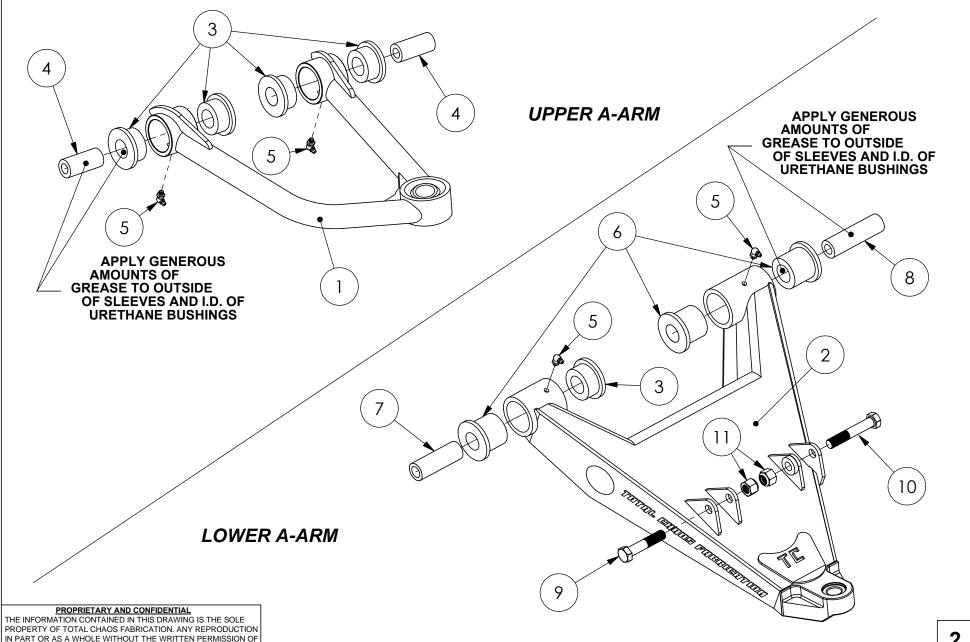
INSTALLATION INSTRUCTIONS

05+ TACOMA PRERUNNER/4WD LONG TRAVEL 03+ 4RUNNER/07+ FJ CRÚISER LONG TRAVEL

TC-86000

*LEFT SIDE OF TRUCK SHOWN. SOME ITEMS NOT SHOWN FOR CLARITY

DATE: 12/13/2011 REV.: 02 PAGE: 2 OF 7 DRAWN: SW



TOTAL CHAOS FABRICATION www.chaosfab.com

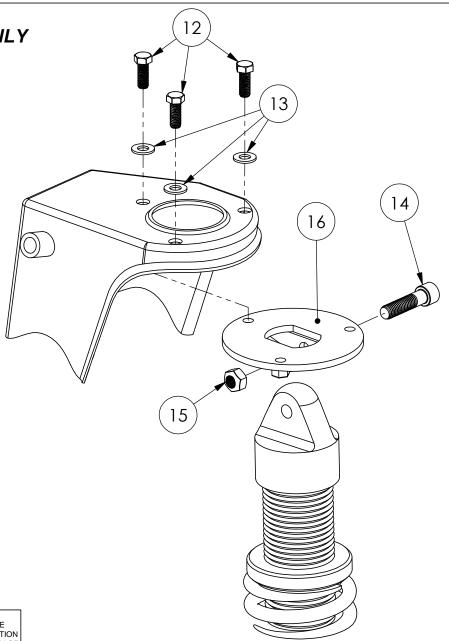
INSTALLATION INSTRUCTIONS

05+ TACOMA PRERUNNER/4WD LONG TRAVEL 03+ 4RUNNER/07+ FJ CRUISER LONG TRAVEL

TC-86000

DATE: 12/13/2011 REV.: 02 PAGE: 3 OF 7 DRAWN: SW

SHOCK MOUNTING FOX RACING SHOCKS ONLY



PROPRIETARY AND CONFIDENTIAL

THE INFORMATION CONTAINED IN THIS DRAWING IS THE SOLE PROPERTY OF TOTAL CHAOS FABRICATION. ANY REPRODUCTION IN PART OR AS A WHOLE WITHOUT THE WRITTEN PERMISSION OF TOTAL CHAOS FABRICATION IS PROHIBITED.

TOTAL CHAOS FABRICATION www.chaosfab.com

INSTALLATION INSTRUCTIONS

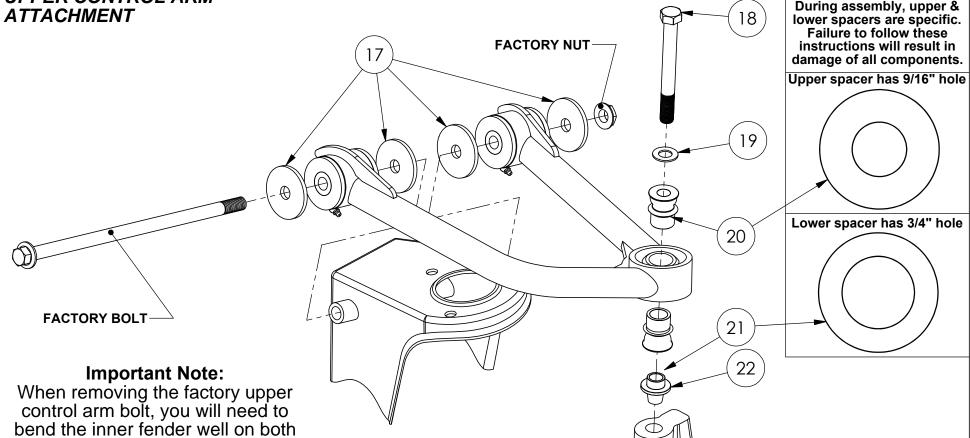
05+ TACOMA PRERUNNER/4WD LONG TRAVEL 03+ 4RUNNER/07+ FJ CRUISER LONG TRAVEL

TC-86000

DATE: 12/13/2011 REV.: 02 PAGE: 4 OF 7 DRAWN: SW

IMPORTANT NOTE:





PROPRIETARY AND CONFIDENTIAL

THE INFORMATION CONTAINED IN THIS DRAWING IS THE SOLE PROPERTY OF TOTAL CHAOS FABRICATION, ANY REPRODUCTION IN PART OR AS A WHOLE WITHOUT THE WRITTEN PERMISSION OF TOTAL CHAOS FABRICATION IS PROHIBITED.

sides of the truck. Once installation

is complete, bend it back to its original position.

SPINDLE

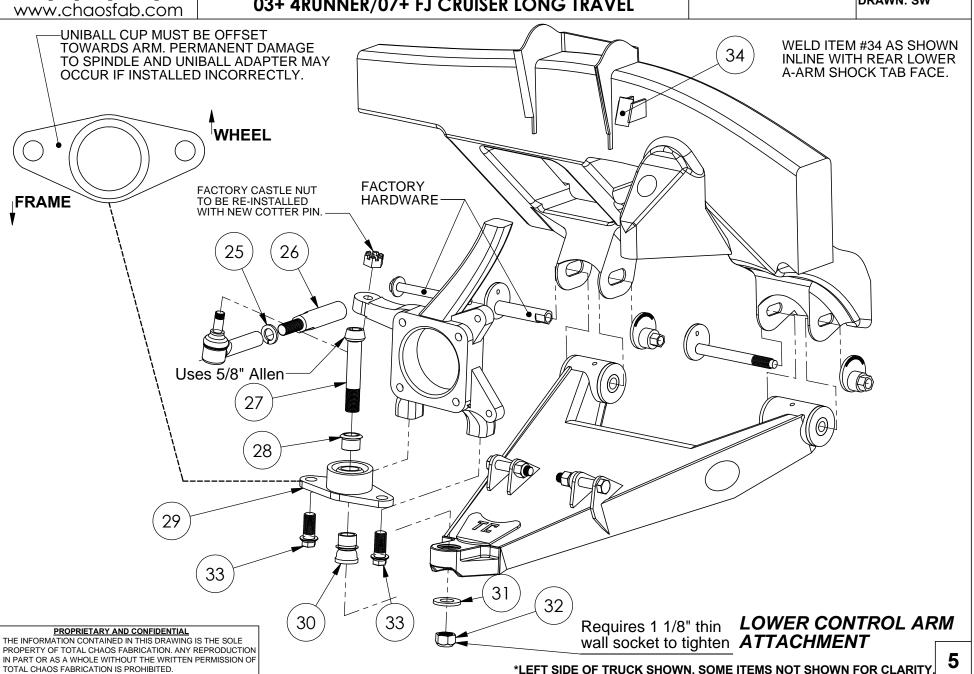
TOTAL CHAOS FABRICATION

INSTALLATION INSTRUCTIONS

05+ TACOMA PRERUNNER/4WD LONG TRAVEL 03+ 4RUNNER/07+ FJ CRUISER LONG TRAVEL

TC-86000

DATE: 12/13/2011 REV.: 02 PAGE: 5 OF 7 DRAWN: SW



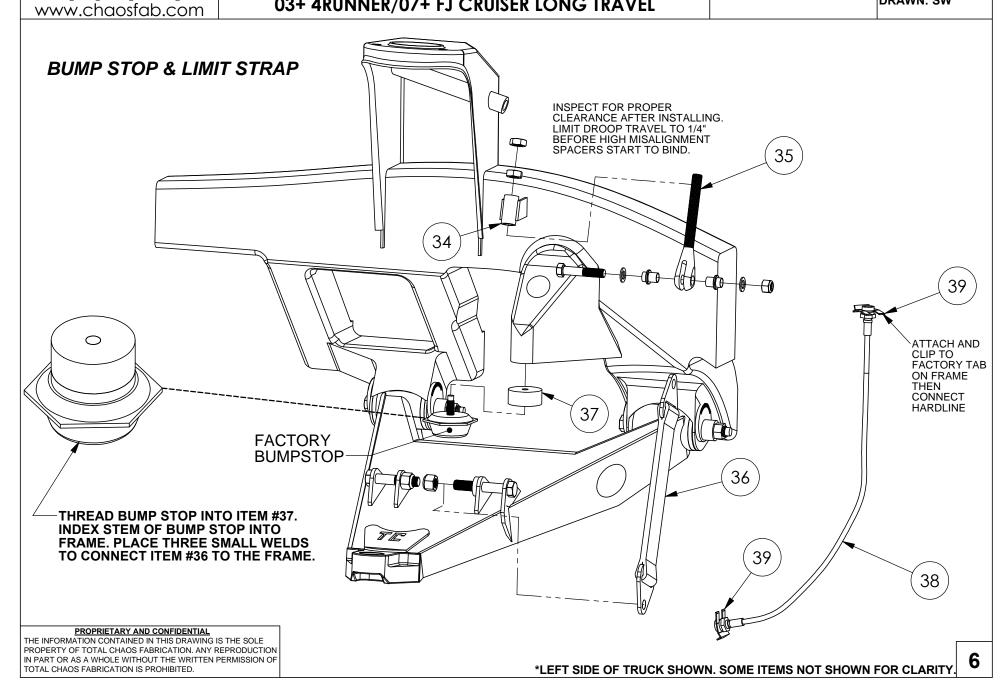
TOTAL CHAOS FABRICATION

INSTALLATION INSTRUCTIONS

05+ TACOMA PRERUNNER/4WD LONG TRAVEL 03+ 4RUNNER/07+ FJ CRUISER LONG TRAVEL

TC-86000

DATE: 12/13/2011 REV.: 02 PAGE: 6 OF 7 DRAWN: SW





INSTALLATION INSTRUCTIONS

05+ TACOMA PRERUNNER/4WD LONG TRAVEL 03+ 4RUNNER/07+ FJ CRUISER LONG TRAVEL

TC-86000

DATE: 12/13/2011 REV.: 02 PAGE: 7 OF 7 DRAWN: SW

INSTALLATION NOTES

The factory manual is required for torque specifications on all hardware. This procedure will involve the removal and re-installation of many parts. Always use factory replacements for worn or damaged parts. Always use new cotter keys during re-installation.

Some items are not shown for clarity.

In order to retain 4 wheel drive, new axles must be purchased from Total Chaos. Please call for more information.

Page 2

Apply generous amounts of grease to outside ofsleeves and I.D. of urethane bushings.

Page 4

Torque item #18 to 100ft lbs.

Page 5

Torque item #27 to 100ft lbs.

Item #33 - Weld as shown, inline with rear lower a-arm shock tab face. Grind frame to bare metal before proceeding to weld. Placement of brake hardline may need to be adjusted on frame before welding.

Page 6

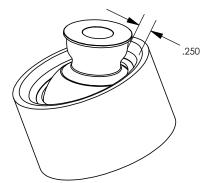
After installation is complete (shocks installed), adjust limit strap so that there is a 1/4" gap between the high misalignment spacer and the uniball cup on the upper control arm (see model below). Limit straps will stretch over time and will need to be adjusted periodically to prevent damage to shocks and uniball components.

TOTAL CHAOS Fabrication Inc. 159 North Maple St. Unit J Corona, CA 92880 951.737.9682

WWW.CHAOSFAB.COM

PROPRIETARY AND CONFIDENTIAL

THE INFORMATION CONTAINED IN THIS DRAWING IS THE SOLE PROPERTY OF TOTAL CHAOS FABRICATION. ANY REPRODUCTION IN PART OR AS A WHOLE WITHOUT THE WRITTEN PERMISSION OF TOTAL CHAOS FABRICATION IS PROHIBITED.



PAF	RTS LIST:	05+ TA	COMA/4RUNNER/FJ LONG TRAVEL
ITEM #	PART#	QTY.	ITEM DESCRIPTION
1	68601L	1	CONTROL ARM, 05 TACO/4RUN/FJ UPPER LEFT
	68601R	1	CONTROL ARM. 05 TACO/4RUN/FJ UPPER RIGHT
2	68602L	1	CONTROL ARM, 05 TACO/4RUN/FJ LOWER LEFT
	68602R	1	CONTROL ARM, 05 TACO/4RUN/FJ LOWER RIGHT
3	60684	10	BUSHING, URETHANE SHORT HALF
			BUSHING, URETHANE SHORT HALF
	60684	8	2010+ 4RUNNER & FJ CRUISER
4	69120	4	SLEEVE, UPPER ARM INNER
5	10005	8	FITTING, GREASE (ZERK)
6	60292	6	BUSHING, URETHANE LONG HALF
	60293	2	BUSHING, URETHANE LONG HALF
	00200	_	2010+ 4RUNNER & FJ CRUISER
	60685	2	BUSHING, URETHANE LONG HALF
			2010+ 4RUNNER & FJ CRUISER
7	69702	2	SLEEVE, LOWER ARM FRONT INNER
	69702	2	SLEEVE, LOWER ARM FRONT INNER 2010+ 4RUNNER & FJ CRUISER
\vdash	68603	2	SLEEVE, LOWER ARM REAR INNER
8			SLEEVE, LOWER ARM REAR INNER
	68603	2	2010+ 4RUNNER & FJ CRUISER
9	10025	2	BOLT, 1/2" x 2.50L FRONT SHOCK
10	10030	2	BOLT, 1/2" x 3.00L REAR SHOCK
11	11001	4	NUT, 1/2" NYLOCK
12	10710	6	BOLT. 3/8" X 1.00L SHOCK MOUNT
13	12011	6	WASHER, 3/8" SAE SHOCK MOUNT
14	10020	2	BOLT, 1/2" SOCKET HEAD FOX SHOCK
15	11002	2	NUT, 1/2" C LOCK FOX SHOCK
16	58621F	2	SHOCK CIRCLE, STEEL, FOX ONLY
17	69620	8	WASHER, UPPER ARM
18	10251	2	BOLT, 9/16" x 5.00L
19	12203	2	WASHER, 9/16" AN
20	100916	2	SPACER, TOP UPPER ARM MISALIGNMENT
21	100310 10034TCF	2	SPACER, BOTTOM UPPER ARM MISALIGNMENT
22	30004	2	SLEEVE, 9/16" TAPERED ADAPTER
23	12204	2	WASHER, 9/16" SAE
24		2	NUT, 9/16" C-LOCK
25	11202	2	·
∠5	12016		WASHER, 16MM LOCK EXTENSION, 16MM TIEROD
26	99016 99015	2	2010+ 4RUNNER/FJC & 2005+ TACOMA
			EXTENSION, 15MM TIEROD
			03-09 4RUNNER & 07-09 FJC
27	10342	2	BOLT, 3/4" x 4.25L SOCKET HEAD
28	10034C	2	SPACER, TOP LOWER ARM MISALIGNMENT
29	68614	2	ADAPTER, LOWER UNIBALL 2-BOLT FLANGE
30	10034T	2	SPACER, BOTTOM LOWER ARM MISALIGNMENT
31	12304	2	WASHER, 3/4" SAE
32	11302	2	NUT, 3/4" GRADE C LOCK
33	10616	4	BOLT, 16MM X 30MM FLANGE HEAD
34	69619	2	BRACKET, LIMIT STRAP CLEVIS, WELD ON
35	69618	2	CLEVIS, ADJUSTABLE LIMIT STRAP
36	69617	2	STRAP, 12" LIMIT
37	68610	2	SPACER. BUMPSTOP
38	97330	2	LINE, EXTENDED BRAKE
39	33301	4	CLIP, BRAKELINE RETAINING
		·	OLII , BIOTILLIILI ILITAINING