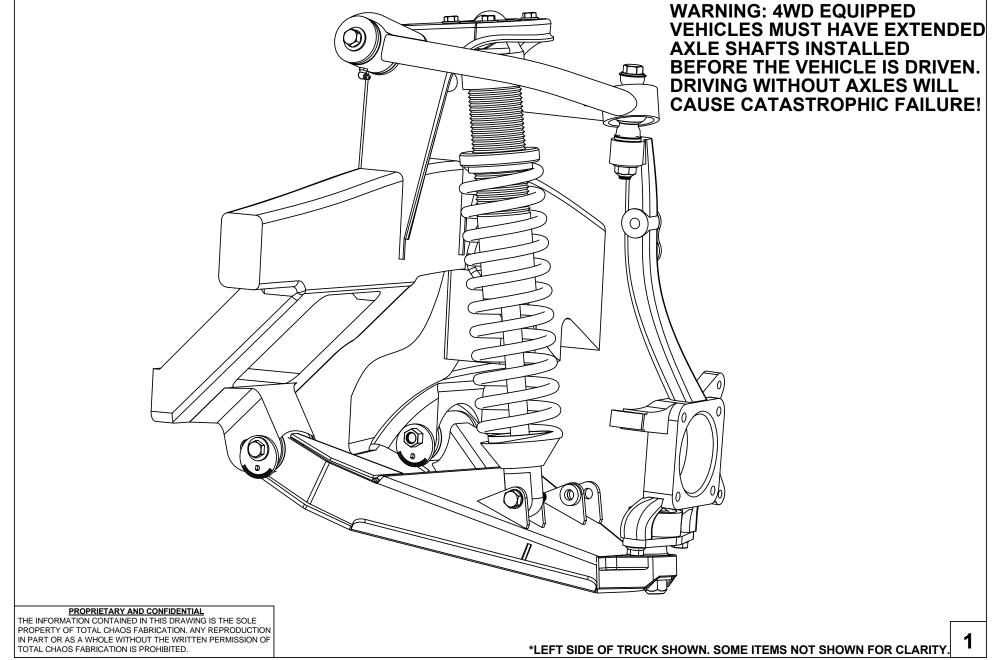
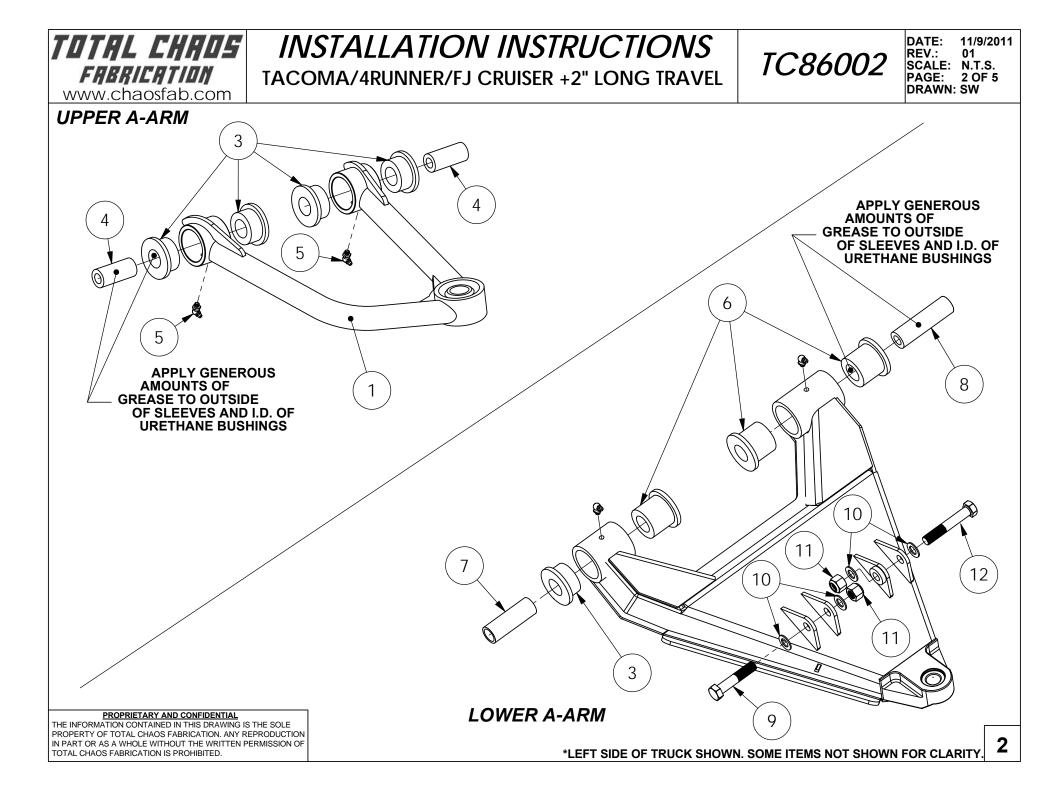
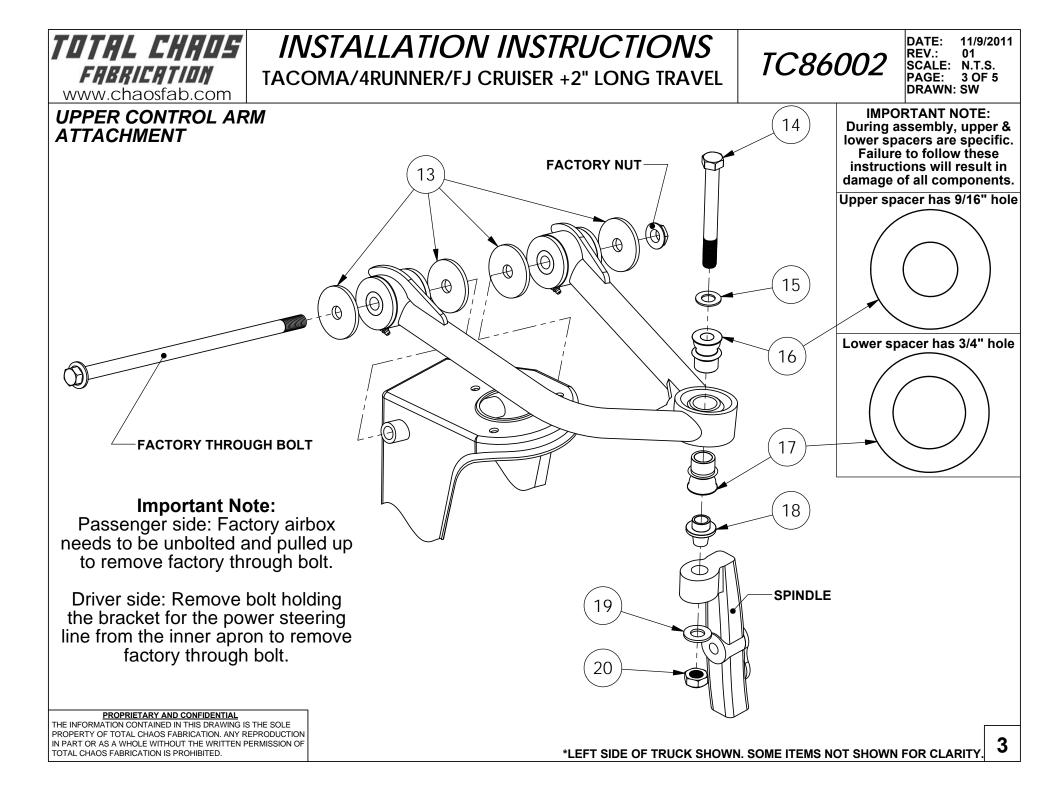


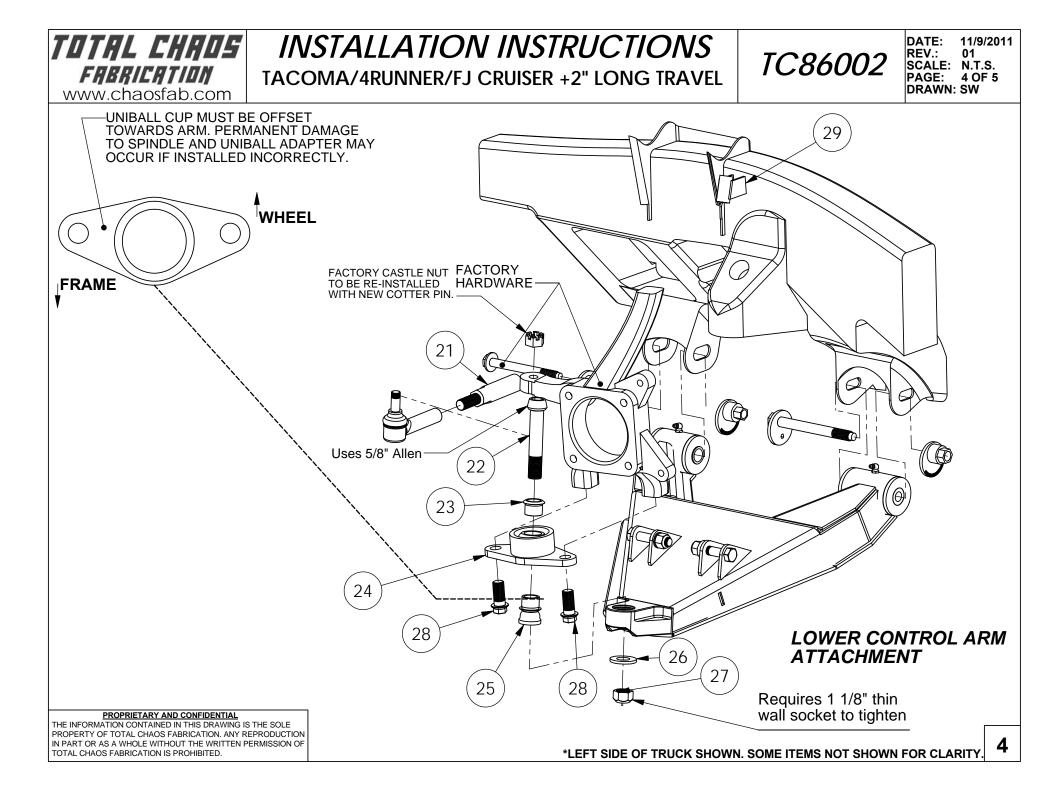
INSTALLATION INSTRUCTIONS TACOMA/4RUNNER/FJ CRUISER +2" LONG TRAVEL





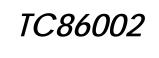






TOTAL CHAOS FABRICATION www.chaosfab.com

INSTALLATION INSTRUCTIONS TACOMA/4RUNNER/FJ CRUISER +2" LONG TRAVEL





INSTALLATION NOTES

The factory manual is required for torque specifications on all hardware. This procedure will involve the removal and re-installation of many parts. Always use factory replacements for worn or damaged parts. Always use new cotter keys during re-installation.

Some items are not shown for clarity.

In order to retain 4 wheel drive, new axles must be purchased from Total Chaos. Please call for more information.

Page 2

Apply generous amounts of grease to outside of sleeves and I.D. of urethane bushings.

Page 4

Torque item #19 to 100ft lbs.

Page 5

Torque item #27 to 100ft lbs.

Item #34 - Weld as shown, inline with rear lower a-arm shock tab face. Grind frame to bare metal before proceeding to weld. Placement of brake hardline may need to be adjusted on frame before welding.

Page 6

After installation is complete (shocks installed), adjust limit strap so that there is a 1/4" gap between the high misalignment spacer and the uniball cup on the upper control arm (see model below). Limit straps will stretch over time and will need to be adjusted periodically to prevent damage to shocks and uniball components.

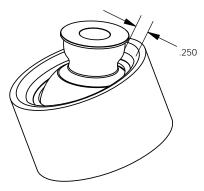
Weld the included reservoir mounting tabs to frame in a location where the shock reservoir hose is not kinked or bent.

TOTAL CHAOS Fabrication Inc. 159 North Maple St. Unit J Corona, CA 92880 951.737.9682

WWW.CHAOSFAB.COM

PROPRIETARY AND CONFIDENTIAL

THE INFORMATION CONTAINED IN THIS DRAWING IS THE SOLE PROPERTY OF TOTAL CHAOS FABRICATION. ANY REPRODUCTION IN PART OR AS A WHOLE WITHOUT THE WRITTEN PERMISSION OF TOTAL CHAOS FABRICATION IS PROHIBITED.



Em # PART # CHT. Them Description 1 86201L 1 CONTROL ARM, FJ +2" UPPER LEFT 86201R 1 CONTROL ARM, FJ +2" UPPER RIGHT 2 86202L 1 CONTROL ARM, FJ +2" UPPER RIGHT 3 60684 10 BUSHING, URETHANE SHORT HALF 4 69120 4 SLEEVE, UPPER ARM INNER 5 10005 4 FITTING, GREASE (ZERK) 6 60292 6 BUSHING, URETHANE SHORT HALF 7 69702 2 SLEEVE, LOWER ARM FRONT INNER 8 68603 2 SLEEVE, LOWER ARM REAR INNER 9 10025 2 BOLT, 1/2" x 2.50L FRONT SHOCK 10 12003 8 WASHER, 1/2" AN 11 11001 4 NUT, 1/2" NYLOCK 12 10011 2 BOLT, 1/2" SOCKET HEAD SHOCK 1011 2 BOLT, 1/2" SOCKET HEAD SHOCK 10200 2 BOLT, 1/2" SOCKET HEAD SHOCK 13 69620 8 WASHER, 9/16" AN	'EM #	PART #	QTY.	ACOMA/07+ FJ +2" LONG TRAVEL
88201R 1 CONTROL ARM, FJ +2" UPPER RIGHT 2 86202L 1 CONTROL ARM, FJ +2" LOWER LEFT 3 60684 10 BUSHING, URETHANE SHORT HALF 4 69120 4 SLEEVE, UPPER ARM INNER 5 10005 4 FITTING, GREASE (ZERK) 6 60292 6 BUSHING, URETHANE SHORT HALF 7 69702 2 SLEEVE, LOWER ARM INNER 9 10025 2 BOLT, 1/2" x 2.50L FRONT INNER 9 10025 2 BOLT, 1/2" x 3.0L SECONDARY SHOCK 10 12003 8 WASHER, 1/2" AN 11 11001 4 NUT, 1/2" NVLOCK 12 10011 2 BOLT, 1/2" SOCKET HEAD SHOCK MOUNT 10020 2 BOLT, 1/2" SOCKET HEAD SHOCK SE621 10020 2 SHOCK CIRCLE, FOX SE621 13 69620 8 WASHER, 3/8" SAE SHOCK MOUNT 14 10251 2 SPACER, TOP UPPER ARM MISALIGNMENT 17 10034TCF				
2 86202L 1 CONTROL ARM, FJ +2" LOWER LEFT 3 60684 10 BUSHING, URETHANE SHORT HALF 4 69120 4 SLEEVE, UPPER ARM INNER 5 10005 4 FITTING, GREASE (ZERK) 6 60292 6 BUSHING, URETHANE LONG HALF 7 69702 2 SLEEVE, LOWER ARM FRONT INNER 8 68603 2 SLEEVE, LOWER ARM FRONT INNER 9 10025 2 BOLT, 1/2" x 2.50L FRONT SHOCK 10 12003 8 WASHER, 1/2" AN 11 110011 4 NUT, 1/2" NYLOCK 12 10011 2 BOLT, 1/2" X 3.00L SECONDARY SHOCK 10 12013 8 WASHER, 3/8" SAE SHOCK MOUNT 10010 2 BOLT, 1/2" SOCKET HEAD SHOCK 10011 2 BOLT, 1/2" SOCKET HEAD SHOCK 10020 2 BOLT, 1/2" SOCKET HEAD SHOCK 10021 2 SHOCK CIRCLE, FOX 13 69620 8 WASHER, 3/16" AN <		045504038538		
88202R 1 CONTROL ARM, FJ +2" LOWER RIGHT 3 60684 10 BUSHING, URETHANE SHORT HALF 4 69120 4 SLEEVE, UPPER ARM INNER 5 10005 4 FITTING, GREASE (ZERK) 6 60292 6 BUSHING, URETHANE LONG HALF 7 69702 2 SLEEVE, LOWER ARM FRONT INNER 8 68603 2 SLEEVE, LOWER ARM FRONT INNER 9 10025 2 BOLT, 1/2" x 2.50L FRONT SHOCK 10 12003 8 WASHER, 1/2" AN 11 110011 4 NUT, 1/2" NYLOCK 12 10011 2 BOLT, 1/2" x 3.00L SECONDARY SHOCK 101 12011 6 WASHER, 3/8" SAE SHOCK MOUNT 10200 2 BOLT, 1/2" NOCK 1011 10020 2 BOLT, 1/2" SOCKET HEAD SHOCK 13 69620 8 WASHER, 1/16" AN 14 10251 2 BOLT, 9/16" CAUCK 15 12203 2 WASHER, 9/16" AN <td>2</td> <td>1</td> <td></td> <td></td>	2	1		
3 60684 10 BUSHING, URETHANE SHORT HALF 4 69120 4 SLEEVE, UPPER ARM INNER 5 10005 4 FITTING, GREASE (ZERK) 6 60292 6 BUSHING, URETHANE LONG HALF 7 69702 2 SLEEVE, LOWER ARM FRONT INNER 8 66803 2 SLEEVE, LOWER ARM FRONT INNER 9 10025 2 BOLT, 1/2" x 2.50L FRONT SHOCK 10 12003 8 WASHER, 1/2" AN 11 110011 4 NUT, 1/2" NYLOCK 12 10011 2 BOLT, 1/2" X 3.00L SECONDARY SHOCK 1011 6 WASHER, 3/8" SAE SHOCK MOUNT 12011 6 WASHER, 1/2" SOCKET HEAD SHOCK 10020 2 BOLT, 1/2" SOCKET HEAD SHOCK 13 69620 8 WASHER, 1/9" SAE 14 10251 2 BOLT, 9/16" CAN 15 12203 2 WASHER, 1/16" AN 16 100916 2 SPACER, TOP UPPER ARM MISALIGNMENT <t< td=""><td>2</td><td>7 7</td><td>-</td><td></td></t<>	2	7 7	-	
4 69120 4 SLEEVE, UPPER ARM INNER 5 10005 4 FITTING, GREASE (ZERK) 6 60292 6 BUSHING, URETHANE LONG HALF 7 69702 2 SLEEVE, LOWER ARM FRONT INNER 8 68603 2 SLEEVE, LOWER ARM REAR INNER 9 10025 2 BOLT, 1/2" x 2.50L FRONT SHOCK 10 12003 8 WASHER, 1/2" AN 11 11001 4 NUT, 1/2" NYLOCK 12 10011 2 BOLT, 1/2" x 3.00L SECONDARY SHOCK 10 12003 8 WASHER, 3/8" SAE SHOCK MOUNT 10010 6 BOLT, 3/8" X 1.00L SHOCK MOUNT 10020 2 BOLT, 1/2" SOCKET HEAD SHOCK 10020 2 BOLT, 9/16" x 5.00L 15 12203 2 WASHER, 9/16" AN 16 100916 2 SPACER, TOP UPPER ARM MISALIGNMENT 17 10034TCF 2 SPACER, 10P UPPER ARM MISALIGNMENT 18 30004 2 SLEEVE, 9/16" TAPERED ADAP	2	0.0000000000	1 10	
5 10005 4 FITTING, GREASE (ZERK) 6 60292 6 BUSHING, URETHANE LONG HALF 7 69702 2 SLEEVE, LOWER ARM FRONT INNER 8 68603 2 SLEEVE, LOWER ARM REAR INNER 9 10025 2 BOLT, 1/2" x 2.50L FRONT SHOCK 10 12003 8 WASHER, 1/2" AN 11 11001 4 NUT, 1/2" NYLOCK 12 10011 2 BOLT, 1/2" X 3.00L SECONDARY SHOCK 10710 6 BOLT, 3/8" X 1.00L SHOCK MOUNT 12011 6 WASHER, 3/8" SAE SHOCK MOUNT 10020 2 BOLT, 1/2" SOCKET HEAD SHOCK 13 69620 8 WASHER, 9/16" X 5.00L 15 12203 2 WASHER, 9/16" AN 16 100916 2 SPACER, TOP UPPER ARM MISALIGNMENT 17 10034TCF 2 SPACER, 10P LOWER ARM MISALIGNMENT 18 30004 2 SLEEVE, 9/16" TAPERED ADAPTER 19 12204 2 NUT, 9/16" C-LOCK				
6 60292 6 BUSHING, URETHANE LONG HALF 7 69702 2 SLEEVE, LOWER ARM FRONT INNER 8 68603 2 SLEEVE, LOWER ARM REAR INNER 9 10025 2 BOLT, 1/2" x 2.50L FRONT SHOCK 10 12003 8 WASHER, 1/2" AN 11 11001 4 NUT, 1/2" NYLOCK 12 10011 2 BOLT, 1/2" X 3.00L SECONDARY SHOCK 10 12011 6 BOLT, 3/8" X 1.00L SHOCK MOUNT 10020 2 BOLT, 1/2" SOCKET HEAD SHOCK 58621 2 SHOCK CIRCLE, FOX 13 69620 8 WASHER, UPPER ARM 14 10251 2 BOLT, 9/16" x 5.00L 15 12203 2 WASHER, 9/16" AN 16 100916 2 SPACER, TOP UPPER ARM MISALIGNMENT 17 10034TCF 2 SPACER, BOTTOM UPPER ARM MISALIGNMENT 18 30004 2 SLEEVE, 9/16" TAPEED ADAPTER 19 12204 2 NUT, 9/16" C	210		1	
7 69702 2 SLEEVE, LOWER ARM FRONT INNER 8 68603 2 SLEEVE, LOWER ARM REAR INNER 9 10025 2 BOLT, 1/2" x 2.50L FRONT SHOCK 10 12003 8 WASHER, 1/2" AN 11 110011 4 NUT, 1/2" x 3.00L SECONDARY SHOCK 12 10011 2 BOLT, 1/2" x 3.00L SECONDARY SHOCK 10020 2 BOLT, 1/2" x 3.00L SECONDARY SHOCK 10011 6 BOLT, 3/8" X 1.00L SHOCK MOUNT 10020 2 BOLT, 1/2" SOCKET HEAD SHOCK 10011 6 WASHER, 3/8" SAE SHOCK MOUNT 10020 2 BOLT, 1/2" SOCKET HEAD SHOCK 11 10020 2 BOLT, 1/2" SOCKET HEAD SHOCK 13 69620 8 WASHER, 9/16" AN 14 10251 2 BOLT, 9/16" X 5.00L 15 12203 2 WASHER, 9/16" AN 16 100916 2 SPACER, TOP UPPER ARM MISALIGNMENT 17 10034TCF 2 SPACER, BOTTOM UPPER ARM MISALIGNMENT		Concernance of	1	and a second descendence of the second second second
8 68603 2 SLEEVE, LOWER ARM REAR INNER 9 10025 2 BOLT, 1/2" x 2.50L FRONT SHOCK 10 12003 8 WASHER, 1/2" AN 11 110011 4 NUT, 1/2" x 3.00L SECONDARY SHOCK 12 10011 2 BOLT, 1/2" x 3.00L SECONDARY SHOCK 10710 6 BOLT, 3/8" X 1.00L SHOCK MOUNT 12011 6 WASHER, 3/8" SAE SHOCK MOUNT 10020 2 BOLT, 1/2" SOCKET HEAD SHOCK 10020 2 BOLT, 9/16" x 5.00L 13 69620 8 WASHER, 9/16" AN 14 10251 2 BOLT, 9/16" x 5.00L 15 12203 2 WASHER, 9/16" AN 16 100916 2 SPACER, TOP UPPER ARM MISALIGNMENT 17 10034TCF 2 SPACER, BOTTOM UPPER ARM MISALIGNMENT 18 30004 2 SLEEVE, 9/16" TAPERED ADAPTER 19 12204 2 NUT, 9/16" C-LOCK 21 99015-2 2 EXTENSION, 15MM TIEROD	-			
9 10025 2 BOLT, 1/2" x 2.50L FRONT SHOCK 10 12003 8 WASHER, 1/2" AN 11 11001 4 NUT, 1/2" x 3.00L SECONDARY SHOCK 12 10011 2 BOLT, 1/2" x 3.00L SECONDARY SHOCK 10710 6 BOLT, 3/6" X 1.00L SHOCK MOUNT 12011 6 WASHER, 3/8" SAE SHOCK MOUNT 10020 2 BOLT, 1/2" SOCKET HEAD SHOCK 10020 2 BOLT, 1/2" SOCKET HEAD SHOCK 13 69620 8 14 10251 2 15 12203 2 WASHER, 9/16" AN 16 100916 2 SPACER, TOP UPPER ARM MISALIGNMENT 17 10034TCF 2 SPACER, BOTTOM UPPER ARM MISALIGNMENT 18 30004 2 SLEEVE, 9/16" TAPERED ADAPTER 19 12204 2 WASHER, 9/16" SAE 20 11202 2 NUT, 9/16" C-LOCK 21 99015-2 2 EXTENSION, 15MM TIEROD 22 10342		10.000	-	
10 12003 8 WASHER, 1/2" AN 11 11001 4 NUT, 1/2" NYLOCK 12 10011 2 BOLT, 1/2" X 3.00L SECONDARY SHOCK 10710 6 BOLT, 3/8" X 1.00L SHOCK MOUNT 12011 6 WASHER, 3/8" SAE SHOCK MOUNT 10020 2 BOLT, 1/2" SOCKET HEAD SHOCK 10020 2 BOLT, 1/2" SOCKET HEAD SHOCK 13 69620 8 14 10251 2 15 12203 2 16 100916 2 17 10034TCF 2 18 30004 2 19 12204 2 112 1202 2 112 10342 2 19 12204 2 112 99015-2 2 112 10034C 2 19 12204 2 112 99015-2 2 2 10342 2 2 <td>351/</td> <td></td> <td></td> <td>*</td>	351/			*
11 11001 4 NUT, 1/2" NYLOCK 12 10011 2 BOLT, 1/2" x 3.00L SECONDARY SHOCK 10710 6 BOLT, 3/8" X 1.00L SHOCK MOUNT 12011 6 WASHER, 3/8" SAE SHOCK MOUNT 10020 2 BOLT, 1/2" SOCKET HEAD SHOCK 10020 2 BOLT, 1/2" SOCKET HEAD SHOCK 13 69620 8 14 10251 2 15 12203 2 16 100916 2 17 10034TCF 2 18 30004 2 19 12204 2 11002 2 NUT, 9/16" C-LOCK 21 99015-2 2 EXTENSION, 15M TIEROD 22 10342 2 BOLT, 3/4" x 4.25L SOCKET HEAD 23 10034C 2 SPACER, TOP LOWER ARM MISALIGNMENT 24 68614 2 ADAPTER, LOWER UNIBALL 2-BOLT FLANGE 25 10034T 2 SPACER, BOTTOM LOWER ARM MISALIGNMENT 26 1	1000			
12 10011 2 BOLT, 1/2" x 3.00L SECONDARY SHOCK 10710 6 BOLT, 3/8" X 1.00L SHOCK MOUNT 12011 6 WASHER, 3/8" SAE SHOCK MOUNT 10020 2 BOLT, 1/2" SOCKET HEAD SHOCK 58621 2 SHOCK CIRCLE, FOX 13 69620 8 WASHER, UPPER ARM 14 10251 2 BOLT, 9/16" x 5.00L 15 12203 2 WASHER, 9/16" AN 16 100916 2 SPACER, TOP UPPER ARM MISALIGNMENT 17 10034TCF 2 SPACER, BOTTOM UPPER ARM MISALIGNMENT 18 30004 2 SLEEVE, 9/16" TAPERED ADAPTER 19 12204 2 WASHER, 9/16" SAE 20 11202 2 NUT, 9/16" C-LOCK 21 99015-2 2 EXTENSION, 15M M TIEROD 22 10342 2 BOLT, 3/4" x 4.25L SOCKET HEAD 23 10034C 2 SPACER, TOP LOWER ARM MISALIGNMENT 24 68614 2 ADAPTER, LOWER UNIBALL 2-BOLT FLANGE <td>1000</td> <td></td> <td>-</td> <td></td>	1000		-	
10710 6 BOLT, 3/8" X 1.00L SHOCK MOUNT 12011 6 WASHER, 3/8" SAE SHOCK MOUNT 10020 2 BOLT, 1/2" SOCKET HEAD SHOCK 10020 2 BOLT, 1/2" SOCKET HEAD SHOCK 13 69620 8 WASHER, UPPER ARM 14 10251 2 BOLT, 9/16" x 5.00L 15 12203 2 WASHER, 9/16" AN 16 100916 2 SPACER, TOP UPPER ARM MISALIGNMENT 17 10034TCF 2 SPACER, BOTTOM UPPER ARM MISALIGNMENT 18 30004 2 SLEEVE, 9/16" TAPERED ADAPTER 19 12204 2 WASHER, 9/16" SAE 20 11202 2 NUT, 9/16" C-LOCK 21 99015-2 2 EXTENSION, 15MM TIEROD 22 10342 2 BOLT, 3/4" x 4.25L SOCKET HEAD 23 10034C 2 SPACER, TOP LOWER ARM MISALIGNMENT 24 68614 2 ADAPTER, LOWER UNIBALL 2-BOLT FLANGE 25 10034T 2 SPACER, BOTTOM LOWER ARM MI	1100.12	erospore de di	-	
12011 6 WASHER, 3/8" SAE SHOCK MOUNT 10020 2 BOLT, 1/2" SOCKET HEAD SHOCK 58621 2 SHOCK CIRCLE, FOX 13 69620 8 WASHER, UPPER ARM 14 10251 2 BOLT, 9/16" x 5.00L 15 12203 2 WASHER, 9/16" AN 16 100916 2 SPACER, TOP UPPER ARM MISALIGNMENT 17 10034TCF 2 SPACER, BOTTOM UPPER ARM MISALIGNMENT 18 30004 2 SLEEVE, 9/16" TAPERED ADAPTER 19 12204 2 WASHER, 9/16" SAE 20 11202 2 NUT, 9/16" C-LOCK 21 99015-2 2 EXTENSION, 15MM TIEROD 22 10342 2 BOLT, 3/4" x 4.25L SOCKET HEAD 23 10034C 2 SPACER, TOP LOWER ARM MISALIGNMENT 24 68614 2 ADAPTER, LOWER UNIBALL 2-BOLT FLANGE 25 10034T 2 SPACER, BOTTOM LOWER ARM MISALIGNMENT 26 12304 2 NUT, 3/4" G	12			
10020 2 BOLT, 1/2" SOCKET HEAD SHOCK 58621 2 SHOCK CIRCLE, FOX 13 69620 8 WASHER, UPPER ARM 14 10251 2 BOLT, 9/16" x 5.00L 15 12203 2 WASHER, 9/16" AN 16 100916 2 SPACER, TOP UPPER ARM MISALIGNMENT 17 10034TCF 2 SPACER, BOTTOM UPPER ARM MISALIGNMENT 18 30004 2 SLEEVE, 9/16" TAPERED ADAPTER 19 12204 2 WASHER, 9/16" SAE 20 11202 2 NUT, 9/16" C-LOCK 21 99015-2 2 EXTENSION, 15MM TIEROD 22 10342 2 BOLT, 3/4" x 4.25L SOCKET HEAD 23 10034C 2 SPACER, TOP LOWER ARM MISALIGNMENT 24 68614 2 ADAPTER, LOWER UNIBALL 2-BOLT FLANGE 25 10034T 2 SPACER, BOTTOM LOWER ARM MISALIGNMENT 26 12304 2 NUT, 3/4" GRADE C LOCK 28 10616 4 <				
58621 2 SHOCK CIRCLE, FOX 13 69620 8 WASHER, UPPER ARM 14 10251 2 BOLT, 9/16" x 5.00L 15 12203 2 WASHER, 9/16" AN 16 100916 2 SPACER, TOP UPPER ARM MISALIGNMENT 17 10034TCF 2 SPACER, BOTTOM UPPER ARM MISALIGNMENT 18 30004 2 SLEEVE, 9/16" TAPERED ADAPTER 19 12204 2 WASHER, 9/16" SAE 20 11202 2 NUT, 9/16" C-LOCK 21 99015-2 2 EXTENSION, 15MM TIEROD 22 10342 2 BOLT, 3/4" x 4.25L SOCKET HEAD 23 10034C 2 SPACER, TOP LOWER ARM MISALIGNMENT 24 68614 2 ADAPTER, LOWER UNIBALL 2-BOLT FLANGE 25 10034T 2 SPACER, BOTTOM LOWER ARM MISALIGNMENT 26 12304 2 WASHER, 3/4" SAE 27 11302 2 NUT, 3/4" GRADE C LOCK 28 10616 4		2.57574.5.2		
13 69620 8 WASHER, UPPER ARM 14 10251 2 BOLT, 9/16" x 5.00L 15 12203 2 WASHER, 9/16" AN 16 100916 2 SPACER, TOP UPPER ARM MISALIGNMENT 17 10034TCF 2 SPACER, BOTTOM UPPER ARM MISALIGNMENT 18 30004 2 SLEEVE, 9/16" TAPERED ADAPTER 19 12204 2 WASHER, 9/16" SAE 20 11202 2 NUT, 9/16" C-LOCK 21 99015-2 2 EXTENSION, 15MM TIEROD 22 10342 2 BOLT, 3/4" x 4.25L SOCKET HEAD 23 10034C 2 SPACER, TOP LOWER ARM MISALIGNMENT 24 68614 2 ADAPTER, LOWER UNIBALL 2-BOLT FLANGE 25 10034T 2 SPACER, BOTTOM LOWER ARM MISALIGNMENT 26 12304 2 WASHER, 3/4" SAE 27 11302 2 NUT, 3/4" GRADE C LOCK 28 10616 4 BOLT, 16MM X 45MM FLANGE HEAD 29 <td< td=""><td></td><td>10020</td><td></td><td>BOLT, 1/2" SOCKET HEAD SHOCK</td></td<>		10020		BOLT, 1/2" SOCKET HEAD SHOCK
14 10251 2 BOLT, 9/16" x 5.00L 15 12203 2 WASHER, 9/16" AN 16 100916 2 SPACER, TOP UPPER ARM MISALIGNMENT 17 10034TCF 2 SPACER, BOTTOM UPPER ARM MISALIGNMENT 18 30004 2 SLEEVE, 9/16" TAPERED ADAPTER 19 12204 2 WASHER, 9/16" SAE 20 11202 2 NUT, 9/16" C-LOCK 21 99015-2 2 EXTENSION, 15MM TIEROD 22 10342 2 BOLT, 3/4" x 4.25L SOCKET HEAD 23 10034C 2 SPACER, TOP LOWER ARM MISALIGNMENT 24 68614 2 ADAPTER, LOWER UNIBALL 2-BOLT FLANGE 25 10034T 2 SPACER, BOTTOM LOWER ARM MISALIGNMENT 26 12304 2 WASHER, 3/4" SAE 27 11302 2 NUT, 3/4" GRADE C LOCK 28 10616 4 BOLT, 16MM X 45MM FLANGE HEAD 29 69619 2 BRACKET, LIMIT STRAP CLEVIS, WELD ON	5752	58621	2	SHOCK CIRCLE, FOX
15 12203 2 WASHER, 9/16" AN 16 100916 2 SPACER, TOP UPPER ARM MISALIGNMENT 17 10034TCF 2 SPACER, BOTTOM UPPER ARM MISALIGNMENT 18 30004 2 SLEEVE, 9/16" TAPERED ADAPTER 19 12204 2 WASHER, 9/16" SAE 20 11202 2 NUT, 9/16" C-LOCK 21 99015-2 2 EXTENSION, 15MM TIEROD 22 10342 2 BOLT, 3/4" x 4.25L SOCKET HEAD 23 10034C 2 SPACER, TOP LOWER ARM MISALIGNMENT 24 68614 2 ADAPTER, LOWER UNIBALL 2-BOLT FLANGE 25 10034T 2 SPACER, BOTTOM LOWER ARM MISALIGNMENT 26 12304 2 WASHER, 3/4" SAE 27 11302 2 NUT, 3/4" GRADE C LOCK 28 10616 4 BOLT, 16MM X 45MM FLANGE HEAD 29 69619 2 BRACKET, LIMIT STRAP CLEVIS, WELD ON 29 69619 2 BRACKET, LIMIT STRAP CLEVIS, WELD ON	13	69620	8	WASHER, UPPER ARM
16 100916 2 SPACER, TOP UPPER ARM MISALIGNMENT 17 10034TCF 2 SPACER, BOTTOM UPPER ARM MISALIGNMENT 18 30004 2 SLEEVE, 9/16" TAPERED ADAPTER 19 12204 2 WASHER, 9/16" SAE 20 11202 2 NUT, 9/16" C-LOCK 21 99015-2 2 EXTENSION, 15MM TIEROD 22 10342 2 BOLT, 3/4" x 4.25L SOCKET HEAD 23 10034C 2 SPACER, TOP LOWER ARM MISALIGNMENT 24 68614 2 ADAPTER, LOWER UNIBALL 2-BOLT FLANGE 25 10034T 2 SPACER, BOTTOM LOWER ARM MISALIGNMENT 26 12304 2 WASHER, 3/4" SAE 27 11302 2 NUT, 3/4" GRADE C LOCK 28 10616 4 BOLT, 16MM X 45MM FLANGE HEAD 29 69619 2 BRACKET, LIMIT STRAP CLEVIS, WELD ON 29 69619 2 STRAP, 11" LIMIT 69611 2 STRAP, 11" LIMIT 68610	14	10251	2	BOLT, 9/16" x 5.00L
17 10034TCF 2 SPACER, BOTTOM UPPER ARM MISALIGNMENT 18 30004 2 SLEEVE, 9/16" TAPERED ADAPTER 19 12204 2 WASHER, 9/16" SAE 20 11202 2 NUT, 9/16" C-LOCK 21 99015-2 2 EXTENSION, 15MM TIEROD 22 10342 2 BOLT, 3/4" x 4.25L SOCKET HEAD 23 10034C 2 SPACER, TOP LOWER ARM MISALIGNMENT 24 68614 2 ADAPTER, LOWER UNIBALL 2-BOLT FLANGE 25 10034T 2 SPACER, BOTTOM LOWER ARM MISALIGNMENT 26 12304 2 WASHER, 3/4" SAE 27 11302 2 NUT, 3/4" GRADE C LOCK 28 10616 4 BOLT, 16MM X 45MM FLANGE HEAD 29 69619 2 BRACKET, LIMIT STRAP CLEVIS, WELD ON 69618 2 CLEVIS, ADJUSTABLE LIMIT STRAP 69611 2 STRAP, 11" LIMIT 68610 2 THREADED SPACER, BUMPSTOP 69610 2 WASHER, 1/4" BUMP	15	12203	2	WASHER, 9/16" AN
18 30004 2 SLEEVE, 9/16" TAPERED ADAPTER 19 12204 2 WASHER, 9/16" SAE 20 11202 2 NUT, 9/16" C-LOCK 21 99015-2 2 EXTENSION, 15MM TIEROD 22 10342 2 BOLT, 3/4" x 4.25L SOCKET HEAD 23 10034C 2 SPACER, TOP LOWER ARM MISALIGNMENT 24 68614 2 ADAPTER, LOWER UNIBALL 2-BOLT FLANGE 25 10034T 2 SPACER, BOTTOM LOWER ARM MISALIGNMENT 26 12304 2 WASHER, 3/4" SAE 27 11302 2 NUT, 3/4" GRADE C LOCK 28 10616 4 BOLT, 16MM X 45MM FLANGE HEAD 29 69619 2 BRACKET, LIMIT STRAP CLEVIS, WELD ON 69618 2 CLEVIS, ADJUSTABLE LIMIT STRAP 69611 2 STRAP, 11" LIMIT 68610 2 THREADED SPACER, BUMPSTOP 69610 2 WASHER, 1/4" BUMPSTOP	16	100916	2	SPACER, TOP UPPER ARM MISALIGNMENT
19 12204 2 WASHER, 9/16" SAE 20 11202 2 NUT, 9/16" C-LOCK 21 99015-2 2 EXTENSION, 15M M TIEROD 22 10342 2 BOLT, 3/4" x 4.25L SOCKET HEAD 23 10034C 2 SPACER, TOP LOWER ARM MISALIGNMENT 24 68614 2 ADAPTER, LOWER UNIBALL 2-BOLT FLANGE 25 10034T 2 SPACER, BOTTOM LOWER ARM MISALIGNMENT 26 12304 2 WASHER, 3/4" SAE 27 11302 2 NUT, 3/4" GRADE C LOCK 28 10616 4 BOLT, 16MM X 45MM FLANGE HEAD 29 69619 2 BRACKET, LIMIT STRAP CLEVIS, WELD ON 69618 2 CLEVIS, ADJUSTABLE LIMIT STRAP 69611 2 STRAP, 11" LIMIT 68610 2 THREADED SPACER, BUMPSTOP 69610 2 WASHER, 1/4" BUMPSTOP	17	10034TCF	2	SPACER, BOTTOM UPPER ARM MISALIGNMENT
20 11202 2 NUT, 9/16" C-LOCK 21 99015-2 2 EXTENSION, 15MM TIEROD 22 10342 2 BOLT, 3/4" x 4.25L SOCKET HEAD 23 10034C 2 SPACER, TOP LOWER ARM MISALIGNMENT 24 68614 2 ADAPTER, LOWER UNIBALL 2-BOLT FLANGE 25 10034T 2 SPACER, BOTTOM LOWER ARM MISALIGNMENT 26 12304 2 WASHER, 3/4" SAE 27 11302 2 NUT, 3/4" GRADE C LOCK 28 10616 4 BOLT, 16MM X 45MM FLANGE HEAD 29 69619 2 BRACKET, LIMIT STRAP CLEVIS, WELD ON 69618 2 CLEVIS, ADJUSTABLE LIMIT STRAP 69611 2 STRAP, 11" LIMIT 68610 2 THREADED SPACER, BUMPSTOP 69610 2 WASHER, 1/4" BUMPSTOP	18	30004	2	SLEEVE, 9/16" TAPERED ADAPTER
2199015-22EXTENSION, 15MM TIEROD22103422BOLT, 3/4" x 4.25L SOCKET HEAD2310034C2SPACER, TOP LOWER ARM MISALIGNMENT24686142ADAPTER, LOWER UNIBALL 2-BOLT FLANGE2510034T2SPACER, BOTTOM LOWER ARM MISALIGNMENT26123042WASHER, 3/4" SAE27113022NUT, 3/4" GRADE C LOCK28106164BOLT, 16MM X 45MM FLANGE HEAD29696192BRACKET, LIMIT STRAP CLEVIS, WELD ON696182CLEVIS, ADJUSTABLE LIMIT STRAP696112STRAP, 11" LIMIT686102THREADED SPACER, BUMPSTOP696102WASHER, 1/4" BUMPSTOP	19	12204	2	WASHER, 9/16" SAE
22103422BOLT, 3/4" x 4.25L SOCKET HEAD2310034C2SPACER, TOP LOWER ARM MISALIGNMENT24686142ADAPTER, LOWER UNIBALL 2-BOLT FLANGE2510034T2SPACER, BOTTOM LOWER ARM MISALIGNMENT26123042WASHER, 3/4" SAE27113022NUT, 3/4" GRADE C LOCK28106164BOLT, 16MM X 45MM FLANGE HEAD29696192BRACKET, LIMIT STRAP CLEVIS, WELD ON696182CLEVIS, ADJUSTABLE LIMIT STRAP696112STRAP, 11" LIMIT686102THREADED SPACER, BUMPSTOP696102WASHER, 1/4" BUMPSTOP	20	11202	2	NUT, 9/16" C-LOCK
23 10034C 2 SPACER, TOP LOWER ARM MISALIGNMENT 24 68614 2 ADAPTER, LOWER UNIBALL 2-BOLT FLANGE 25 10034T 2 SPACER, BOTTOM LOWER ARM MISALIGNMENT 26 12304 2 WASHER, 3/4" SAE 27 11302 2 NUT, 3/4" GRADE C LOCK 28 10616 4 BOLT, 16M M X 45MM FLANGE HEAD 29 69619 2 BRACKET, LIMIT STRAP CLEVIS, WELD ON 69618 2 CLEVIS, ADJUSTABLE LIMIT STRAP 69611 2 STRAP, 11" LIMIT 68610 2 THREADED SPACER, BUMPSTOP 69610 2 WASHER, 1/4" BUMPSTOP	21	99015-2	2	EXTENSION, 15MM TIEROD
24686142ADAPTER, LOWER UNIBALL 2-BOLT FLANGE2510034T2SPACER, BOTTOM LOWER ARM MISALIGNMENT26123042WASHER, 3/4" SAE27113022NUT, 3/4" GRADE C LOCK28106164BOLT, 16MM X 45MM FLANGE HEAD29696192BRACKET, LIMIT STRAP CLEVIS, WELD ON696182CLEVIS, ADJUSTABLE LIMIT STRAP696112STRAP, 11" LIMIT686102THREADED SPACER, BUMPSTOP696102WASHER, 1/4" BUMPSTOP	22	10342	2	BOLT, 3/4" x 4.25L SOCKET HEAD
25 10034T 2 SPACER, BOTTOM LOWER ARM MISALIGNMENT 26 12304 2 WASHER, 3/4" SAE 27 11302 2 NUT, 3/4" GRADE C LOCK 28 10616 4 BOLT, 16MM X 45MM FLANGE HEAD 29 69619 2 BRACKET, LIMIT STRAP CLEVIS, WELD ON 69618 2 CLEVIS, ADJUSTABLE LIMIT STRAP 69611 2 STRAP, 11" LIMIT 68610 2 THREADED SPACER, BUMPSTOP 69610 2 WASHER, 1/4" BUMPSTOP	23	10034C	2	SPACER, TOP LOWER ARM MISALIGNMENT
26 12304 2 WASHER, 3/4" SAE 27 11302 2 NUT, 3/4" GRADE C LOCK 28 10616 4 BOLT, 16MM X 45MM FLANGE HEAD 29 69619 2 BRACKET, LIMIT STRAP CLEVIS, WELD ON 69618 2 CLEVIS, ADJUSTABLE LIMIT STRAP 69611 2 STRAP, 11" LIMIT 68610 2 THREADED SPACER, BUMPSTOP 69610 2 WASHER, 1/4" BUMPSTOP	24	68614	2	ADAPTER, LOWER UNIBALL 2-BOLT FLANGE
27 11302 2 NUT, 3/4" GRADE C LOCK 28 10616 4 BOLT, 16MM X 45MM FLANGE HEAD 29 69619 2 BRACKET, LIMIT STRAP CLEVIS, WELD ON 69618 2 CLEVIS, ADJUSTABLE LIMIT STRAP 69611 2 STRAP, 11" LIMIT 68610 2 THREADED SPACER, BUMPSTOP 69610 2 WASHER, 1/4" BUMPSTOP	25	10034T	2	SPACER, BOTTOM LOWER ARM MISALIGNMENT
28 10616 4 BOLT, 16MM X 45MM FLANGE HEAD 29 69619 2 BRACKET, LIMIT STRAP CLEVIS, WELD ON 69618 2 CLEVIS, ADJUSTABLE LIMIT STRAP 69611 2 STRAP, 11" LIMIT 68610 2 THREADED SPACER, BUMPSTOP 69610 2 WASHER, 1/4" BUMPSTOP	26	12304	2	WASHER, 3/4" SAE
29 69619 2 BRACKET, LIMIT STRAP CLEVIS, WELD ON 69618 2 CLEVIS, ADJUSTABLE LIMIT STRAP 69611 2 STRAP, 11" LIMIT 68610 2 THREADED SPACER, BUMPSTOP 69610 2 WASHER, 1/4" BUMPSTOP	27	11302	2	NUT, 3/4" GRADE C LOCK
69618 2 CLEVIS, ADJUSTABLE LIMIT STRAP 69611 2 STRAP, 11" LIMIT 68610 2 THREADED SPACER, BUMPSTOP 69610 2 WASHER, 1/4" BUMPSTOP	28	10616	4	BOLT, 16MM X 45MM FLANGE HEAD
69611 2 STRAP, 11" LIMIT 68610 2 THREADED SPACER, BUMPSTOP 69610 2 WASHER, 1/4" BUMPSTOP	29	69619	2	BRACKET, LIMIT STRAP CLEVIS, WELD ON
68610 2 THREADED SPACER, BUMPSTOP 69610 2 WASHER, 1/4" BUMPSTOP		69618	2	CLEVIS, ADJUSTABLE LIMIT STRAP
69610 2 WASHER, 1/4" BUMPSTOP		69611	2	STRAP, 11" LIMIT
		68610	2	THREADED SPACER, BUM PSTOP
		69610	2	WASHER, 1/4" BUMPSTOP
		86330	2	

*LEFT SIDE OF TRUCK SHOWN. SOME ITEMS NOT SHOWN FOR CLARITY.

5